









Putzmeister silo engineering

For highly dewatered and highly viscous sludges

Silo technology

Putzmeister silos have been designed especially for highly dewatered and viscous sludges.

Advantages when silos and pumps from one source are combined

- The shared silo discharge and pump feeding auger reduces costs and increases availability.
- The perfect tuning between pump and silo leads to an overall optimized concept.
- Common components for pump and silo reduce the number of spare parts required and simplify maintenance work.
- No interface clarification necessary, the customer does not have to deal with sub-suppliers.



Sliding frame systems

The Putzmeister sliding frame system has been designed especially to meet the requirements of 24/7 operation.

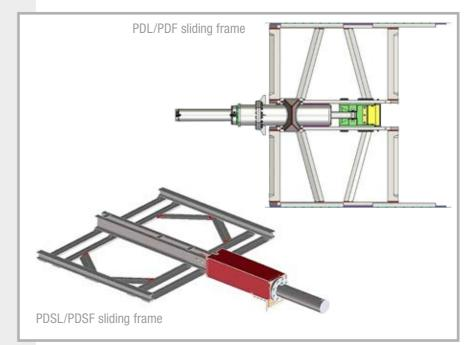
Thanks to modern Finite Element Analysis and proven Putzmeister hydraulic components the sliding frame's design, as well as its service life is optimised.

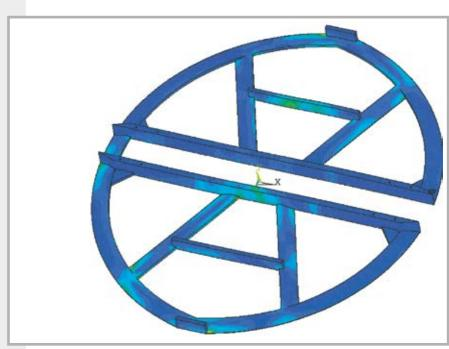
Sliding frame system PDL/PDF

One important feature is the space-saving design achieved by integrating the sliding frame piston rod into the silo base tunnel. The piston seal used in the high pressure pumps reliably prevents the sludge from escaping.

Sliding frame system PDSL/PDSF

One fundamental advantage of this variant is the simplified design and simple method of sealing the piston rod via a packing box to reliably prevent sludge from escaping.





Receiving bunker with rectangular sliding frame and pump feeding

Individually engineered silo systems

Ladder systems / discharge systems for round silo

Depending on your application, the sliding frame can take the form of a rectangular silo discharge system (ladder system) / PDSL or a round silo discharge system / PDSF. The ladder system with multiple parallel sliding frames is particularly suitable for wide or long receiving bunkers.

This ensures an efficient transmission of force and increases the availability of the system thanks to the redundancy.

The product range includes silos and bunkers from 10 m³ to 1,000 m³ for loading trucks and for feeding sludges to solids pumps and their onward conveyance.

Material is discharged from the silos by means of specially adapted screw conveyors, with a lateral or central discharge.

If several end users have to be supplied, multiple discharge augers can be used.

Concrete silo

As an alternative to steel silos the receiving bunkers and sometimes the storage silo can be made of concrete.

Putzmeister designs and delivers in these cases the sliding frame technology and discharge screws as well as the special concrete embedment parts.



Sliding frame cylinder in a concrete silo, Sewage sludge plant Oftringen, Switzerland



PDL – rectangular discharge sliding frame







Drive systems and accessories

Drive systems

A hydraulic cylinder powered by a hydraulic power pack moves the sliding frame. If the sludge is conveyed downstream of the reception bunker or storage silo by a high density solids pump, a dual shaft silo discharge screw conveyor supplies material to the pump. All of these consumers can be powered by a common hydraulic power pack, which reduces the number of components and simplifies maintenance and servicing. For truck loading, a separate hydraulic power pack is supplied for the sliding frame and if necessary, the single shaft silo discharge screw conveyor.

The hydraulic power pack consists of a robust steel construction with a hydraulic fluid reservoir and a suction or return flow filter (depending on the model). The fluid is cooled by an energy saving fluid/air radiator.

On request, all monitoring elements can be powered electrically.

The hydraulic system can be fitted with an automatic output control for controlled silo discharge.

The control cabinet for controlling all functions can be integrated in the contactor technology or as a programmable control and is installed separately from the hydraulic power pack.

Optional sound-insulating hoods can be delivered to meet special noise control requirements.



Above: Space-saving and well-proven: Drive cylinders located in the silo floor

Below: CI power pack with acoustic enclosure (optional)



Accessories

A number of useful options and accessories are available for the silo discharge system and the hydraulics.

Several of these are described below:

■ Silo filling level indicator

The filling level can be indicated using ultrasonic/radar probes or load cells, which can transmit a 4-20 mA signal to a central control room, for example.

Bunker flap opening

Especially for foreign sludge receiving bunker, automatic door opening mechanisms are available.

Insulating, heating

Offered for cold weather locations.

Platforms, vertical ladders, openings

We provide ladders and stairways adapted to your application and requirements. Transitions and maintenance platforms are also available. Corresponding openings for cleaning and attaching inertisation connections as well as feeding other media can be integrated.

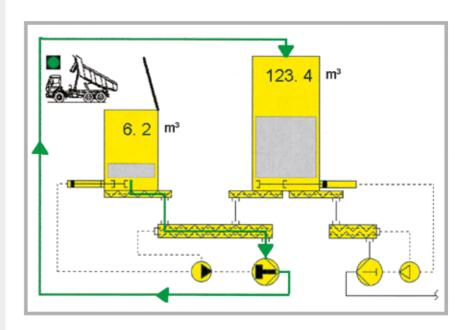
Central grease lubrication

We recommend the use of an automatic central grease lubrication system for longer service life and reduced maintenance of the bearings and for enhanced piston rod sealing.



Above: Automatically controlled flaps are an important feature of receiving bunkers. Putzmeister offers a range of different variants.

Below: Process diagram with filling level indicator



6

The right pump for every application

	Application	Output	Pressure
KOS series S-tube pump	Coarse sludges or slurries with a high proportion of solids, up to 80 mm grain size	up to 400 m³/h (1760 gpm)	up to 100 bar (1450 psi)
HSP series seat valve pump	Fine grained sludges or slurries	up to 400 m³/h (1760 gpm)	up to 150 bar (2175 psi)
KOV series ball valve pump	Fine grained pastes	up to 70 m³/h (310 gpm)	up to 80 bar (1160 psi)
Hydraulic power pack and control cabinet	All Putzmeister pumps are driven by a hydraulic power pack	Performance:	5.5 – 1600 kW



Putzmeister Concrete Pumps GmbH

Max-Eyth-Straße 10 · 72631 Aichtal/Germany P.O. Box 2152 · 72629 Aichtal/Germany Phone +49 (7127) 599-0 · Fax +49 (7127) 599-988 pit@pmw.de · www.putzmeister.com

