





Stands for the highest quality in pressure, stability and wear resistance for attractive conditions with short delivery times.





# PROLINE – Pipeline by Putzmeister

# TOP QUALITY

# MAXIMUM AVAILABILITY

# HIGH EFFICIENCY



## **BOOM PIPELINE Flexible, rotatable and stable**

Material:

Coupling:

Length:

Material:

**Coupling:** 

## **HOPPER AND DECK PIPELINE** Stable, pressure and wear-resistant

Three quality levels are available, which offer optimum machine availability and operating costs for every level of investment.



## **COUPLING SYSTEM**




SK coupling system # Flexible and fast laying # Pressure-resistant up to 85 bar



ZX coupling system # Leak-tight and stable # Pressure-resistant up to 250 bar



## **COUPLING TYPES**



**SK-H** lever coupling for simple laying and opening



ZX-S and SK-S threaded coupling for fixed or temporarily fixed laying

ZX-K and SK-K eye-bolt coupling for fast laying



ZX-W wedge coupling for rapid opening

## NUMEROUS SPECIAL COMPONENTS AVAILABLE FOR THE MOST CRITICAL AREAS:

- Reduction with special two-layer design 1
- Tower elbow, optimized design in Proline 3000 2
- 3 Pipe bend on the swivel joints with extension
- Conveyor pipe with reinforced inlet flange especially after pipe bends (4)
- Impact elbow with extra thick, impact-resistant cast insert

PROLINE	1000	2000	3000
Material:	Single-layer ST52	Double-layer up to 63 HRC	Double-layer up to 67 HRC
Coupling:	SK 125 / 5.5"	SK 125 / 5.5"	SK 125 / 5.5"
Deck wall thickness:	7.1 mm	5.6 + 3.0 mm	5.6 + 3.0 mm
Length:	80–6000 mm	80–6000 mm	80-6000 mm
	GIO		GI
Material:	Single-layer ST52	Double-layer up to 63 HRC	Double-layer up to 67 HRC
Coupling:	SK 125 / 5.5"	SK 125 / 5.5"	SK 125 / 5.5"
Deck wall thickness:	7.0–12.0 mm	7.0 + 4.0 mm	7.0 + 2.0 mm
Angle:	5–90°	5–90°	5–90°



### **BENEFITS FOR YOU AT A GLANCE**

#### Quality

Tested, precisely fitting, durable without interference due to material, weight or production fluctuations

#### Availability

Our forward-looking inventory management also enables special components to be optimally stocked and delivered at short notice

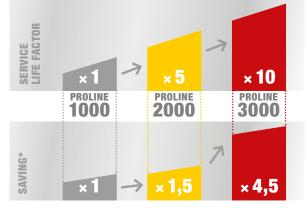
#### Efficiency

We offer an optimal price-performance ratio in all three requirement classes



The complete conveyor line is delivered in high-quality packaging and ready for installation

### **PROLINE EFFICIENCY COMPARISON**



\* Measured against the total costs over the service life of Proline 3000



Extensive accessories are available for trouble-free operation of your conveyor line

#### Distributed by:



#### Putzmeister Concrete Pumps GmbH

Max-Eyth-Straße 10 · 72631 Aichtal / Germany P.O.Box 2152 · 72629 Aichtal / Germany Tel. +49 (7127) 599-0 · Fax +49 (7127) 599-520 pmw@putzmeister.com · www.putzmeister.com