



38Z-5 Truck-Mounted Boom Pump

Technical specifications

Versatile for all your jobsites

Improving upon excellence

Putzmeister's most popular pump is only getting better. The best-selling 38Z-5-Meter features a number of functional improvements. Stability is increased with a more robust pedestal, and the Ergonic[®] 3.0 technology is optimized for better control and monitoring. The pump continues to prove its worth as one of the most efficient and cost-effective units on the job site.

Maneuverable boom

The 38Z-5 boom is incredibly agile, which comes in handy on challenging job sites. The optimized boom kinetics make it ideal for working inside buildings (see the image on page 3).

Minimal maintenance costs

The 38Z-5 is engineered to save time and money. Its robust components stand up to wear. Necessary maintenance is simple, quick, and kept to a minimum.

Easy to operate

The boom control's fast response characteristics, smooth pump operation, sophisticated routing of the delivery lines, and robust steel structure ensure precise concrete placement.



Free flow hydraulics in a closed loop system

- Changes in material pressure in the delivery line are reduced to ensure smooth pumping and a consistent concrete flow.
- The intelligent design minimizes wear-inducing pressure peaks, increases service life, and makes our pumps extremely powerful.
- Rapid change-over of the stroke means higher outputs, a smoother flow of concrete, and less boom bounce.
- There is greater pump output due to the efficient use of all available energy.

Other benefits at a glance

Boom

- 5-section roll-Z-fold design
- Integrated safety platform
- More flexibility in the boom eliminates dead space
- Low unfolding height
- Fast control response characteristics
- Lubrication for first boom cylinder and slewing bearing
- Standard 90° and 45° elbows, with lengthened collars for a longer service life

Pedestal

- Increased robustness and stability
- Low weight offers high payload capacity
- Plenty of storage space on the deck
- One-sided support (OSS) outrigger system

Pump

- Engineered for all common concrete types
 Service-friendly control system with
- Schrieb mendig control system with exclusive free flow hydraulics
 Wear-resistant design of S-Valve
- Optimized hopper with optimized shape
- Optimized hopper with optimized shap
 Hopper agitator safety shutdown via Radio Frequency Identification (RFID)
- Automatic agitator direction of rotation corresponds to pumping direction
- Optimized pumping with EPS and EOC
- Optimized switchover procedure and Push-Over avoids wear-intensive pressure peaks



The PRO-VANTAGE® Warranty Plan extends the coverage on all Putzmeister BSF boom pumps for a total of 36 months or 6,600 hours at no extra charge. Domestic only.

The boom uniquely flexible in any application



The optimized kinematics ensure that the working area is maximized and there is no "dead space." This makes the 38Z-5 with a Z-fold boom a successful combination of flexibility and compactness.

MAXINUN USABILITY

Fewer movements increase service life

The 38Z-5 lubricates the first boom cylinder, slewing bearing, and hub independently, allowing the operator to remain safely on the ground. This allows for faster and more cost-effective pumping and increases the components' service life.

Engineered to save time and money

- Robust and maintenance-free standard components with high wear resistance
- Quick and easy maintenance access
- Bolt-on parts such as the pipe bracket

Standard features

Concrete Pump Unit

- Free flow hydraulics
- Multi-piece piston cups
- S-Valve 2318 hard-faced (9" to 7")
- RS 909 clean out hopper w/ solid polyurethane fold down back splash
- Hardox remixer paddles
- Hopper vibrator
- Hopper agitator safety shutdown via Radio Frequency Identification (RFID)
- Hard-chromed material cylinders
- Proximity switches w/ indicator
- Hydraulic outriggers front & rear
- Snap-locks for outriggers & bubble level indicators
- 406 psi (28 bar) high pressure water pump
- 185 gal (700 L) composite water tank
- Manual grease system boom
- Auto-lube grease system hopper / pedestal
- Centralized lube locations
- Gauge Port Central (GPC)
- Loading decks for pipe & accessories
- Modular bolt-on flatpack
- Large side-mounted aluminum toolboxes
- Swing out step (left side)
- Operator Supervision Warning System (OSWS)
- 5" delivery line on boom & deck pipe
- Proline 3000 Putzmeister Pipe Technology (PPT) w/ 10 ft (3 m) delivery hose w/ coupling
 Electric cit aceler
- Electric oil cooler
- Wash out kit & hose
- Light kit package at boom, pedestal, & hopper
- 4 outrigger pads w/ 2 side compartments
 Wireless & cable remote

Unit Control System

- Ergonic 3.0 w/ Ergonic Output Control (EOC)
- Standard world pattern
- Radio remote w/ Ergonic Graphic Display Remote Control (EGD-RC) w/ full proportionality & 20 m cable back-up option
- Ergonic Graphic Display in control cabinet
- Cable remote w/ full proportionality
- Remote on/off of concrete pump & remote engine off

Miscellaneous

- Ship-away kit w/ basic maintenance tools
- Operational & safety manuals
- High quality paint finish

The pedestal – robust and stable for optimum reliability

TRDI Support

With TRDI support developed by Putzmeister, you can save time and space without compromising on safety. Telescoping outriggers can be placed between obstacles and in the smallest of spaces — a huge advantage when working under restrictive setup conditions.

Narrower support with optional One-Sided Support (OSS)

With OSS, the outrigger footprint is reduced even further. This ensures that the boom's total reach on the fully supported side is optimally used.





Protecting the vehicle with force distribution

When correctly supported on its legs, the forces acting on the machine are distributed over the support legs, protecting the vehicle. The I-frame and connection concept also ensure a longer service life than that of rigid frames.

Economically advantageous

Maintenance-free components, bolt-on concept, and standard components keep operating and maintenance costs low and easy to calculate.



Other Available Options

Auto Lube System - Boom	Outrigger saddle tank / fuel selector valve
High pressure washer (2000 psi / 138 bar)	Partial Flow Filter / Dehydrator
Hopper step (right hand side) hinged	Squeeze valve air line installation
Oil tank heater	Squeeze valve installation w/ PM EQV part
One-Sided Support (OSS) Outriggers	Wash-out hose reel kit
Outrigger aux fuel tank (DOT approved)	Water tank heater
Outrigger lightbar	

iLS pump – highlights

The Putzmeister iLS pump generation is setting standards across the board

The heart of every truck-mounted concrete pump is the pump itself. The iLS pump generation delivers significantly improved data across the board and is the logical advancement of the tried and proven HLS generation.

Hopper

The hopper has a user-friendly and lowmaintenance ergonomic design. It is RFID protected, the grill is welded, and the hopper cover can be locked in 4 positions.

Lubrication system

The grease cycles have been adapted to better protect all concrete bearings from wear.

Concrete cylinder

Eliminating the constriction before the S transfer tube has resulted in calmer pump behavior and improved efficiency. On longer sections, the reduction from 250 mm to 180 mm occurs only in the S transfer tube.

Drive cylinder

Hydraulic circuits further relieved through automatic stroke compensation and the elimination of pressure peaks in the end bearings.

Seals

Designed for maximum reliability for outstanding system performance.

LONGER SERVICE LIFE LOW MAINTENANCE OPTIMIZED EFFICIENCY OPTIMIZED ACCESSIBILITY EASY CLEANING BEST PERFORMANCE!

S transfer tube

The hardened valve operates smoothly and guarantees extreme durability.

S transfer tube swivel bearing

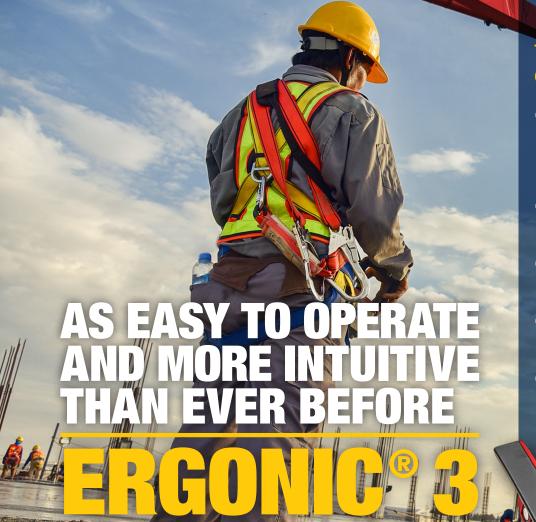
The hopper wall thickness and bearing surface have been doubled for maximum reliability.

5

Special features

- Fuel savings of up to 25%
- 3% increased efficiency with leak prevention
- 10% better suction resulting from the elimination of constrictions in the concrete flow
- Optimized drive unit
- Optimized conveying unit ideal for the heaviest concretes
- Reduced wear for long service life
- Optimized accessibility for maintenance and service
- Automatic stroke correction without pump interruption
- Field-tested and robust
- Reduced noise

Ergonic[®] 3 – highlights



The new Ergonic[®] 3 – clear, fast, and safe

- Continuous operating concept for all Putzmeister products with the same functions and displays – whether on the radio remote control or the Ergonic Graphic Display (EGD).
- Intuitive work and quick reactions thanks to a clear menu structure and intuitively arranged functions.
- Full overview of machine status on the radio remote control and EGD (incl. valves, sensors, and LEDs on fuses).
- Detailed fault management: Faults are easy to detect and rectify even without a Putzmeister technician.
- Multi-level emergency operation keeps the machine running even in the toughest conditions.

Pumping made smart

If our concrete pumps are the heart of Putzmeister machines, then the Ergonic system is the brain.

As a switching center, the microprocessorsupported control systems regulate the functions of concrete pumps and placing booms.

Always by your side – Ergonic® 3 inside

EPS Ergonic Pump System

Takes control of the concrete pump for optimized pumping.

EOC Ergonic Output Control

Regulates the optimum motor speed for smooth operation with fuel efficiency and low wear.





The best of two worlds

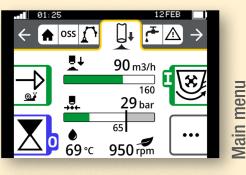
Ergonic[®] 3 is the logical evolution of Ergonic[®] 1 and Ergonic[®] 2.

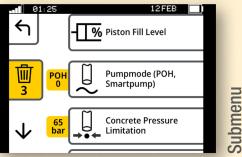
Proven features are maintained, others developed further, and new and future-oriented functions are integrated.

- Experienced Putzmeister customers quickly become familiar with operation, making the switch incredibly easy.
- New customers will need little training or instructions since operation is so intuitive.
- Once learned, a wide variety of machine models can be operated.

Keeping an overview in every situation

- The static menu bar guides users through the available functions.
- Neatly and intuitively arranged functions.
- Simple menu structure with a maximum of two submenu levels.
- Main menu with all standard functions and additional details in submenus.







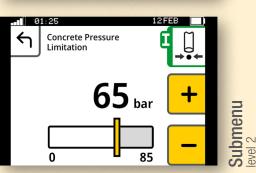
Easy and intuitive, for all machine operators.

RELIABLE OPERATION

With a comprehensive fault management.

DETAILED FAULT MANAGEMENT

Comprehensive fault messages with suggested solutions.



You can rely on Putzmeister – service, parts, and training

Everything that sets service apart

Putzmeister provides first class service with swift assistance, meaningful advice, and a reliable supply of genuine Putzmeister parts and accessories in over 120 countries.

Ideally placed to support you

We continuously train our service technicians, provide a close-knit information network, and the latest equipment to consistently strive to meet our customers' needs.

Our employees have all the relevant technical information about your machine at their fingertips, allowing us to provide you with the best possible support for emergencies, repairs, or preventive maintenance.



Our services for cost-effective work

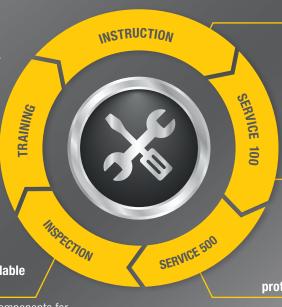
The Putzmeister service support points offer you these services - all provided by our experienced service staff:

Customer training – benefit from expert knowledge

Practice-oriented learning offers many benefits: Master the machine and all of its special features, use the machine to optimum effect, reduce operating costs, and avoid operating errors.

Mandatory machine inspection – calculable costs instead of incalculable failures

Visual inspection and functional check of components for 100% safety. The hydraulic system with cylinders, electrical system, and core pump are also inspected.



Introduction at handover – everything correct from the get-go

You and your team can adapt perfectly to all features and innovations.

100 hours of customer service – avoid potential sources of error

Receive a status report on your concrete pump per the Putzmeister service plan.

500 hours of customer service – protect your investment, retain your value

Our technical customer service team is the number one choice for checking the safety and wear of your machine.

Putzmeister Academy -Service Schools

We want to make sure you get the most from your Putzmeister equipment. To maximize the use and profitability of your investment, take advantage of the regular training seminars at our Wisconsin headquarters.



Service Schools cover maintenance, operation, and inspection of boom pumps, Telebelts, and Thom-Katts. They include hands-on training, problem-solving exercises, hands-on presentations, and safety training.





Product and training information — whenever, wherever

We consistantly provide the most up-todate product and training information through our YouTube channel. From the comfort of your own home to on the jobsite, you have access to hundreds of videos that showcase the latest and greatest Putzmeister products, how-to videos, demonstrations, and much more.

Genuine parts for maximum availability


We use only genuine Putzmeister parts in our workshops to guarantee consistent quality. You can be sure that your machine meets the tough requirements with maximum performance and availability.

- Immediate availability worldwide through our extensive dealer network
- Longest possible service life and maximum reliability
- Minimal maintenance and repair work thanks to high-quality materials and tested quality
- Quick and easy replacement with precise fitting and no variations in quality
- Safety for your customers, your personnel, and your investment



38Z-5-Meter Truck-Mounted Specifications

Machine Dimensions		
	Imperial	Metric
Length	35' 7"	10.85 m
Width	8' 2"	2.50 m
Height	12' 9"	3.89 m
Wheelbase	223"	5,664 mm



Based on Model BSF38-5.16H Mack MRU 613.

Dimensions will vary with different truck makes, models, and specifications.

Weights are approximate and include pump, boom, truck, driver, and full fuel tank. Varies with options selected.

Maximum theoretical pump values listed.

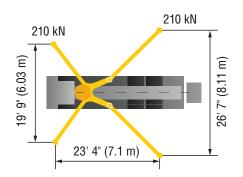
* Applies to units mounted on a PMA stock truck - Mack MRU 613.

• Standard delivery line system rated at max line pressure of 1,233 psi (85 bar)

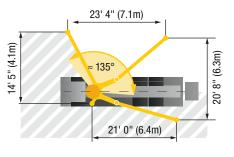
Outrigger Spreads

	inipenai	IVIELIIC
Front — L - R I hydraulically extended out & down	19' 9"	6.03 m
Rear — L - R I hydraulically swing out & extend down	26' 7"	8.11 m

Standard



One-Side Support (OSS)



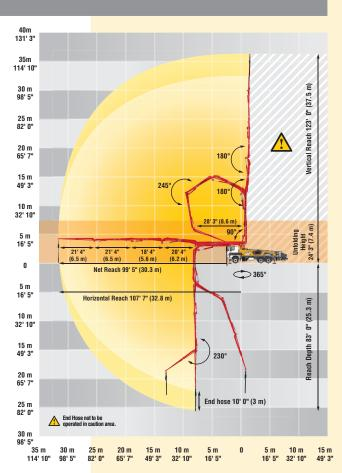
Motr

weight		
	Imperial	Metric
Front axle weight	18,880 lbs	8,564 kg
Rear axle weight	37,540 lbs	17,028 kg
Approximate total weight	56,420 lbs	25,592 kg

Boom		
Roll-Z-folding Design	Imperial	Metric
Height & Reach		
Vertical reach	123' 0"	37.50 m
Horizontal reach	107' 7"	32.80 m
Reach from front of truck*	99' 5"	30.30 m
Reach depth	83' 0"	25.30 m
Unfolding height	24' 3"	7.40 m
5-Section Boom		
1 st section articulation	90°	
2 nd section articulation	180°	
3 rd section articulation	180°	
4 th section articulation	245°	
5 th section articulation	230°	
1 st section length	28' 3"	8.60 m
2 nd section length	20' 4"	6.20 m
3 rd section length	18' 4"	5.60 m
4th section length	21' 4"	6.50 m
5 th section length	21' 4"	6.50 m
General Specifications		
	Imperial	Metric
Pipeline Size (ID) metric ends	5"	125 mm
Rotation	365°	
End hose — length	10' 0"	3.00 m

5"

End hose — diameter



Range Diagram

Pump			38Z-5.16 H		38Z-5.17 iLS
		Imperial	Metric	Imperial	Metric
Output	Rod side	209 yd³/hr	160 m ³ /hr	—	
	Piston side	141 yd ³ /hr	108 m³/hr	222 yd ³ /hr	170 m³/hr
Pressure	Rod side	1,233 psi	85 bar	—	—
	Piston side	1,885 psi ●	130 bar •	1,233 psi	85 bar
Material cylinder d	iameter	9"	230 mm	10"	250 mm
Stroke length		83"	2,100 mm	83"	2,100 mm
Maximum strokes	Rod side		31		—
per minute	Piston side		21		28
Volume control			0-Full		0-Full
Vibrator			Standard		Standard
Hard-chromed mat	terial cylinders		Standard		Standard
Hydraulic system			Free Flow		Free Flow
Hydraulic system p	oressure	5,075 psi	350 bar	6,092 psi	420 bar
Differential cylinde	r diameter	5.5"	140 mm	4.5"	115 mm
Rod diameter		3.1"	80 mm	3.1"	80 mm
Maximum size agg	regate	2.5"	63 mm	2.5"	63 mm
Water tank — ped	estal	185 gal	700 L	185 gal	700 L

125 mm

Here for you every step of the way

Our Putzmeister Promise

We build machines that increase your production and give you a competitive edge – and these machines are continuously developed. Innovative technologies and durable quality need to adapt to your everchanging daily challenges. Our products stand for optimum output with low fuel consumption, wear, and costs.

Our customers will always have a thinking, intelligent partner in all their undertakings; a partner that will deliver to their exact requirements regardless of the complexity of the task or the remoteness of the scale. With knowledge and understanding backed by experience, we approach every task with renewed enthusiasm – be it a small scale construction or a mass assignment, tight deadlines, or unique concreting and manufacturing needs.

Your Putzmeister Team







