



# Economic system solutions

Conveying, mixing, transportation - from one source

### Applications

×

### Inorganic materials





Mining / Backfilling	5
Backfilling/tunnel linings/upward conveyance of sludge	
	_
Coal fuelled power stations	7
Fly ash / bottom ash disposal	
Tunnel construction	10
Conveyance of excavation residues/annular space backfilling f	or tubbing
Riomass nower plants	15
Biomass power plants	10
Conveyance of biomass/pasty material with large grain size	
Sewage treatment plants	18
Sewage sludge disposal	10
Co-Incineration	20
Conveyance of sewage sludge and household waste	
Cement industry	23

Conveyance of alternative fuels

### Products

Piston	pump with S-transfer tube KOS
Piston	pump with seat-valves HSP
Piston	pump with ball valves KOV
Power	pack units
Silos	
Sliding	j frames
	j namos
Discha	arge augers
Systen	n components
_	
Range	of services



20 21 22 23 24 25 25




30

26

Accessories



### Mining – safe and economic



High production costs, safety concerns, environmental aspects and so on are forcing mine operators to undertake extensive restructuring. Backfilling of residues from mines and power stations plays an important role. The core components of such installations are S-transfer tube pumps (KOS), seat valve pumps (HSP) and ZX piping systems from Putzmeister:

- Conveying distances up to 11 km from the mixing facility located on the surface to the backfill location underground and with no pumps installed on route
- Up to 385 m<sup>3</sup>/h conveying capacities
- Up to 150 bar operating pressure
- Suitable for abrasive material

- Closed loop of washery tailings: minepit – treatment – minepit
- Increased stability of the mining structures
  - Better exploitation of deposits
  - Safe and clean transport in pipelines





Potential application sites for the BSM 1002

### **Creating tunnel** linings

#### for targeted mine ventilation with the BSM 1002 (Elefantino)

Mining companies are constantly searching for ways to ensure that working underground is economical and safe. This is particularly true of coal mining companies. With the BSM 1002, it is possible to mix and pump building materials on site, e.g. concrete or other mineral substances mixed with cement.

These materials are for example best suited for building tunnel linings in a coal mine.

# **Inorganic materials** Inorganic materials



**Inorganic materials** 

### Advantages of the system

- High operational safety and reliability
- Low wear costs
- Lower specific energy consumption
- Reduced water circulating





# Mining – efficient upward conveyance of sludge

### Power stations – economical and ecological disposal solutions

Upward conveyance of sludge with high performance "Mine dewatering"

In "mine dewatering", mine slurries filled with sand must be conveyed up to the surface.

The Putzmeister HSP seat valve pump offers a particularly efficient and inexpensive solution to this problem.

The following case study on a mining company in Lorraine demonstrates some of the economic and technical advantages of this process: The French mining company Houillères de Bassin de Lorraine (HBL) was looking for a better way of pumping its mine slurries with 720 g/litre sand up to the surface from a depth of 1250 m. The 43 centrifugal pumps which they were currently using were reaching their limits as the depth increased. Moreover, their linkage into a cascade meant a fivefold dilution of concentration over the distance to the surface.

To solve this problem Putzmeister plant specialists decided to use two double piston pumps with seat valves (model HSP 3080 with a 320 kW hydraulic drive). This system brought the following results.

HBL slurry pumping system. Before: 43 centrifugal pumps -Now: Only two HSP 3080 solids pumps.



### Advantages of the system

- Increased capacity 90 m<sup>3</sup>/h is pumped at a velocity of 2.7 m/s at a pressure of 100 bar
- Constant solids concentration
- Energy requirements are reduced to 25 %
- Large delivery cylinders guarantee low wear and quiet running
- The reliable technology increases availability and considerably reduces maintenance costs

### Fly and bottom ash transport as high-density slurries

After incinerating coal in coal fuelled power stations, the resulting waste such as fly ash from the electofilters or the bottom ash from the boiler have to be disposed of. The most economic way to convey these different types of ashes is by using Putzmeister KOS double-piston pumps. A mixture of fly and bottom ash can be succesfully transported without operational disturbances. Since Putzmeister KOS piston pumps do not have any valves between the inlet and outlet of the pump, even coarse particles can pass through the pump without interrupting the flow process.

Another important aspect for using Putzmeister piston pumps is the low water consumption. The pumps operate reliably with high dry solids contents up to 85 %. This translates in an extended lifetime of the disposal site and/or its size can be reduced. The main advantage is however an ecological one: large amounts of contaminated water can be reduced to a minimum.

#### Solutions from a single source

In order to ensure the efficiency in power stations, Putzmeister offers complete solutions for the conveyance of fly and bottom ash from the tank resp. electrostatic precipitator in landfills. The turnkey supply of ash transport systems consists of silos, mixers, piston pumps, pipework, and includes all necessary accessories and services.

In order to ensure that its systems can be fully integrated in power stations, Putzmeister works closely with the leading suppliers of power station equipment worldwide. Pumping of fly ash, bed ash and sulphurization gypsum are further important areas of application for Putzmeister solids pumps in power stations.



A KOS 25100 pump installation (Kogan Creek, Australia) for fly and bottom ash

The HSP 3080

underaround

eite




### Advantages of the system

- High availability
- Long service life
- Low maintenance and operating costs
- Low water requirement
- Service-friendly



# Tunnel construction – clean and safe conveyance solutions



### Conveyance of large amounts of excavation residues

The fact that Putzmeister has mastered the conveying engineering for high density solids and has gained experience from more than 100 tunnel construction projects, makes the company the right partner for complete solutions when conveying muck out of tunnels.

In addition to the comprehensive consulting service offered, machines such as the drive units, crushing and sorting plants, conveying belts, screens, mixing troughs, high performance pumps, silos above ground, etc. are all within the scope of supply.

Double piston pumps provide a performance of up to 400 m<sup>3</sup>/h per unit. Tunnel machines with up to 14 meters diameter can be equipped with our high density solids pumps. Numerous projects in Asia as well as in Europe (e.g. Botlek Tunnel in the Netherlands)



demonstrate the strengths of this method compared to ground transportations by centrifugal pumps or via conveyor belts.

Auger conveyor with two muck pumps of type KOS 1480 (Botlek tunnel, Netherlands)

### Advantages of the system

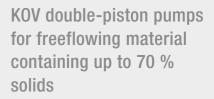
- Spacesaving, e.g. for driving pipelines in a small tunnel
- Clean and safe conveyance of excavated muck over long distances
- High output
- Addition of water is rare or not necessary
- Simple logistics no muck cars needed
- Operational safety
- Continuous conveyance is guaranteed, even with pressure locks

### Annular space backfilling for tubbing

Depending on rock properties, construction method and time frame, different machines are used in tunnel construction for the injection of mortar. Putzmeister's product portfolio includes everything from the smallest stand-alone machine to fill anchor holes, spiral pumps for low pressures, to piston pumps for pressures up to 100 bar. In combination with important accessories such as turbo mixers, high pressure valves, high pressure rotor distributors, special delivery lines, auger conveyors, flow meters, pressure gauges, etc., plants can be individually arranged for the most advanced methods. TRIA, i.e. continuous annular space filling for tubbing, is often used behind the tunnelling machine.







Inexpensive double-piston pumps with ball valves for the economically efficient conveying of fine-grained mortar and low-consistency slurries containing foreign bodies up to 20 mm in size.

High performance ranging up to  $70 \text{ m}^3/\text{h}$ and 80 bar mean large safety reserves for the pumping process and allows economic, clean and safe conveyance by pipeline over several kilometres.

**Left:** A KOV 1050 pumps the injection mortar behind the ring segment **Right:** Space-saving installation with two KOV 550 Duo underneath a 6 m<sup>3</sup> agitating trough

### Organic materials

**Organic materials** 



## Biomass power plant – powerful pump system for (almost) every material

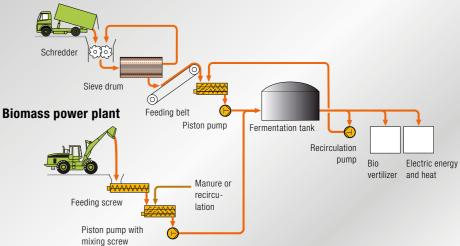
### **Conveyance of various** types of biomasses

Putzmeister industrial engineering has experience with the conveyance of biomass since the end of the 80's. The unique design of the pumps enables to convey various types of biomasses, even when containing foreign bodies such as knives, spoons, bottle caps or glass, which can dramatically disturb the fermentation process.

Opposed to other conveying systems, the treatment of biomass with reduced lifecycle costs is guaranteed when using hydraulically-driven piston pumps.

A fault-free and and non-stalling construction of the pump and feed lines is necessary when pumping biomass, biowaste and foodwaste from households, supermarkets, restaurants or other sources. Everything that disturbs the flow can lead to clogging or blockages.

#### Dry-anaerobic fermentation of biomass





#### Biomass from food remains and wrapped food



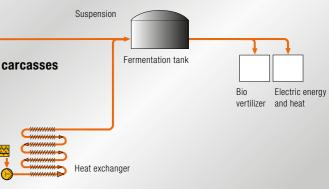
**Biomass from animal carcasses** 



Piston pump with mixing screw



Recirculation pump KOS 1070 for recirculation of digestates **Organic materials** 





## Biogas from waste – for a cleaner environment

**Organic materials** 



The alternative option for producing electricity and heat out of biomass

### Conveyance of pasty material with large grain size

In accordance with EU 1774, using leftover foods as animal food is no longer allowed in Europe. These are now converted into electrical energy and heat in biogas plants. The KOS twin-cylinder piston pump can pump bulky, wet and pasty material with large grain size.

KOS twin-cylinder piston pumps have been pumping more than 160000 hours without any major interruptions.

The KOV twin-cylinder piston pump can convey wet material. Due to having a large inlet and outlet opening, this pump type can also digest large particles without disturbing the pumping process.

KOV twin-cylinder piston pumps have been pumping more than 100,000 hours without any major interruptions.

### Use of high density solids pumps in biogas plants

In biogas plants, high density solids pumps are used for the methanation of biomass such as organic waste, food waste or expired food. The biomass is pumped into the fermentation tank. After fermentation, which produces methane gas, the fermentation residues are either taken out or recirculated and mixed again with fresh biomass and returned to the fermentation tank.

In plants in which e.g. biowaste is treated in the dry fermentation process KOS high density solids pumps from Putzmeister have been used very successfully for decades. The robust design and the very large dimensioned contaminant passages have convinced plant constructors that the S-tube technology of the Putzmeister S-tube pump KOS is the best solution at this point. The KOS 25100 (as shown in the picture) can pump along impurities with an edge length of up to 200 mm. This makes it the ideal machine for pumping organic waste, which sometimes still contains a high proportion of glass, ceramics, metal and other abrasive contaminants.



biomass to the fermentation tank



Biowaste recycling plant in Varenne-Jarcy, France: KOS 2180 pumping biomass into a fermentation plant



Leftovers and expired foods before processing

KOS 25100 with hydraulic power pack and twin-screw feeding device, transporting



### Sewage treatment plants – the economical and reliable solution

### **Disposal of** sewage sludges

In sewage treatment plants, Putzmeister solids pumps will help dispose of the thickest types of sludge. Even solid content as high as 45 % are not an issue. Plants impose strict requirements when it comes to running a fault-free continuous operation.

This is precisely where Putzmeister solids pumps have proved themselves world-wide, proving their economic efficiency in the conveyance of mechanically dewatered sewage sludges.

### **Conveyance through** a closed pipeline

- Odourless
- No environmental pollution
- Space-saving and can be adjusted to fit the existing structure of the buildings
- High metering accuracy
- Pipeline is not subject to wear
- Low-maintenance and low-wear technology
- Maximum availability for continuous unmanned operation
- Remote supervision from the control room
- Stiff, liquid and sticky sludges can be transported

### Leaders in pump and silo technology

The best features of Putzmeister piston pumps:

- Robust design
- Flow-optimised suction characteristics
- Continuously filled, circular suction cross section in the S-transfer tube
- High volumetric efficiency for the delivery cylinders
- Long piston strokes

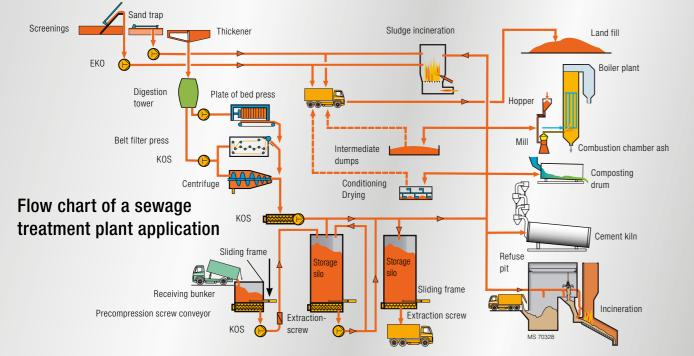
To improve the efficiency, it is possible extend the Putzmeister piston pumps with a feeding device which is equipped with self-cleaning augers and supports the optimal filling of the delivery cylinders.



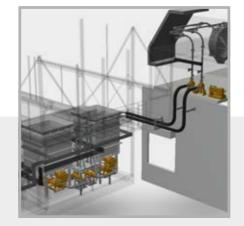
KOS 1050 solids pumps in the ProRheno sewage treatment plant in Basel



Every year up to 60,000 t of external dewatered sewage sludge in Steinhäule sewage treatment plant (Ulm/Germany) is hauled from the surrounding communities



Plant layout MHKW EVO Offenbach KOS 1070 for the conveyance of sewage sludge



### Putzmeister's silo technology

The silo technology with sliding frame has been especially developed for dewatered sewage sludge. The silo can take up to 1000 m<sup>3</sup> sludge and reliably feeds it to the pumps. From the various pump models to silos and the corresponding fittings and accessories, Putzmeister can provide complete solutions for conveyance tasks in wastewater treatment plants.

### Advantages of the system

- Low life-cycle costs
- High operational reliability
- Extremely quiet in operation
- Can handle the stiffest sludges, even hot (up to 100 °C)



Loading of the crane drop bunker





# Co-Incineration – efficient energy generation

Conveyance of sewage sludge and household waste

The disposal of dehydrated sewage sludge in household waste incineration plants is nowadays a very environmental friendly and economical procedure.

This process can be integrated in newly planned plants, as well as retrofitted in older plants. The addition of sewage sludge does not affect the reception of household waste or the discharge and metering of rubbish into the the combustion chambers. Besides the fact that both materials are burnt together, there is no common interface between both disposal lines.

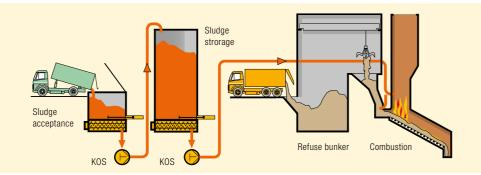
Putzmeister offers complete turnkey solutions for storage, transport and feeding of refuse in the combustion chambers.

### Efficient coalfuelled power plants

The co-incineration of mechanically dewatered sewage sludge in existing coalfuelled power stations with highly effective flue gas pollution control is also an economic and meaningful alternative that do not pose a threat to the environment compared to the previous disposal methods.



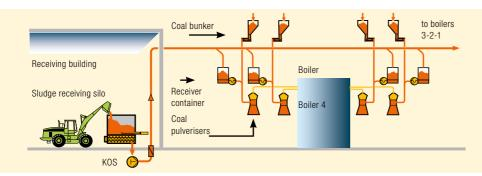
Two sewage sludge reception bunkers of 60 m<sup>3</sup> each with sliding-frame extraction system, double-shaft bunker discharge screw conveyors, KOS 1080 HP high-density solids pump



Flow chart: Sewage sludge co-incineration in household incineration plant



Background: KOS 1080 piston pump under a 30 m<sup>3</sup> receiving bunker. Foreground: KOS 1030 piston pump to feed the kiln lines under a 230 m<sup>3</sup> storage silo. Installed in a very narrow former waste bunker.



#### Flow chart: Co-incineration of sewage sludge in a coal fired power plant

### Well-thought-out planning process

Recycling the amounts of received sewage sludge from municipal and industrial plants has become an important issue for sewage treatment companies.

Due to political framework conditions (prohibition of dumping sewage sludge, limitations placed on agricultural use, etc.), the choice of a thermal incineration to dispose of sewage sludge has become inevitable.

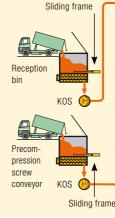
To ensure that the multiple hearth furnaces are used to their full capacity, not only one's own sewage sludge can be handled but also external sludge from surrounding wastewater treatment plants can be receptioned and treated. Putzmeister Solid Pumps offers complete sludge handling systems for such purposes.

A special advantage of the KOS S-tube pump without valves

Foreign bodies contained in the sludge can be conveyed without interference thanks to the large cross-section opening of the S-tube pump.



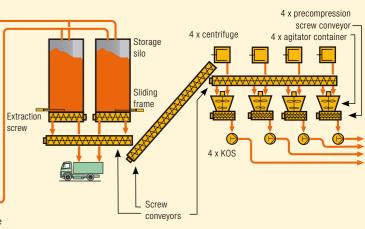
incineration of sewage sludge



sewage treatment plant



Erzo Oftringen sewage treatment plant (Switzerland): rotary kiln for the



Flow chart: Reception of foreign sludge and handling one's own sludge in a



# Cement industry – cost-effective production with substitute fuels

### Cement industry – operations planning for success

### Conveyance of substitute fuels

Substitute fuels offer cost-saving opportunities for energy-intensive industries. With the example of the cement industry, Putzmeister Solid Pumps offers solutions comprised of silos and pumps that support the reception and conveyance of alternative fuels for the production of cement.

Alternative fuels will have a high calorific value in order to be a worthy substitute to primary energies. Possible fuels for such purposes are mechanically dewatered sewage sludge, tar, paint sludge and slaughterhouse waste

These fuels are receptioned in silos, either individually or mixed together. The Putzmeister high density solids pumps then convey the substitute fuels, either to the cold side of the rotary kiln as additives or source of energy; or to the hot side as fuel.

It does not matter if there are foreign bodies in the material since the Putzmeister S-tube technology is able to convey those even if they represent 2/3 of the size of the pipeline diameter.

However, these alternative fuels have to be processed before they are pumped, meaning that they have to be made pumpable beforehand. The volume to be fed into the cement kiln is approx. between 2 and 7 m<sup>3</sup>/h.



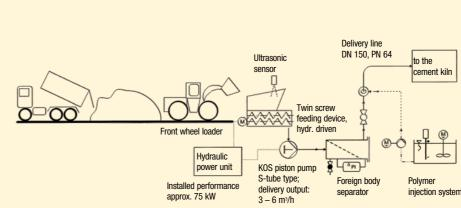
Co-incineration of alternative fuels in the cementplant of Lafarge in Le Teil, France

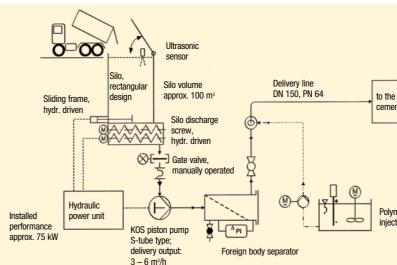


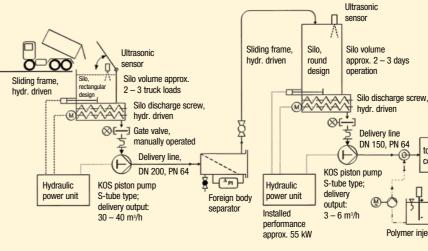
Sludge from cooling-water treatment



Paint sludge







Three types of stations for an efficient sludge handling system

#### Type 1

The receiving station consists of high density solids pumps with a precompression screw conveyor and a built-in attachable hopper handling volumes between 6 and 10 m<sup>3</sup>. The pump is fed with a front-wheel loader.

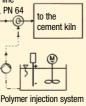
#### Type 2

In this option, the attachable hopper is replaced by a receiving silo with a volume of approx. 100 m<sup>3</sup>.

Different sludges can be received and stored in a 100 m<sup>3</sup> reception silo simultaneously.

cement kiln

Polvmer injection syste



#### Type 3

Different alternative fuels can be received in one or multiple receiving bunkers. High density solids pumps then convey the material to a 250 m<sup>3</sup> storage silo. Hence, the receiving bunker is ready for new deliveries of sludge.

#### Pump technology

### KOS pumps

### **Oil-hydraulic** double-piston pump with S-transfer tube

In the KOS series, the intake (for connection of the delivery line) and the delivery cylinders are connected by an S-transfer tube. This enables a freeflowing conveyance of the material without the use of valves. Foreign bodies up to 2/3 of the size of the discharge outlet can be conveyed without any issue.

The KOS pump is particularly suitable for conveying highly viscous sludges and other material with a high proportion of extraneous material. The main fields of application of the KOS are with materials which present the most extreme requirements, such as dewatered sludges containing solids, oil sludges, high-viscosity solids and so on.

For extreme applications, a wide range of task-specific components and functions are available from Putzmeister.

The pump's simple design and the few wear parts offers a very robust, low maintenance pump with low operating costs.

For further information please refer to our IP 1082 GB brochure



#### Features and advantages

- For conveying coarse sludges or slurries with a high grain-size content
- Low maintenance and wear due to fewer moving parts
- Less suction resistance thanks to larger inlet permitting constant freeflow of the material
- Continuous material flow due to the large discharge diameter
- The hydraulic circuit of the S-tube does not come in contact with the material being pumped
- Delivery rates up to 385 m<sup>3</sup>/h
- Delivery pressures up to 100 bar

### HSP pumps

**Oil-hydraulic** piston pump with seat valves

The seat valve pump is used for heavy tasks. The HSP series is used with pastelike and highly viscous material with a low content of foreign bodies and small particle sizes (< 8 mm).





#### Precise sealing of the valves means that extremely high pumping pressures can be achieved. The principle behind the design of the hydraulic and pumping pistons is the same as in the Putzmeister KOS and KOV series. This ensures maximum reliability and availability.

Two special features of the Putzmeister design are that not only is it a simple matter to replace the valves but the design also means a long service life for all wearing parts. Valves and valve seatings are made of highly wear-resistant steels and can be partly used at either end. This doubles their service life. Valves can be easily replaced without dismantling the delivery lines.

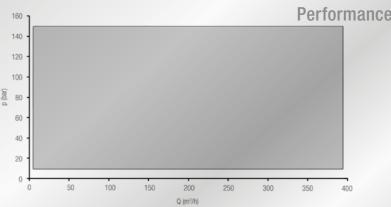
All of the familiar Putzmeister options and variations are available with the HSP series as well.

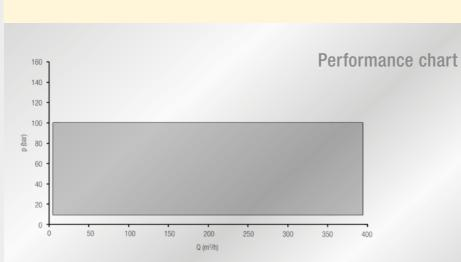
A pulsation-free conveyance can be achieved with the PCF system (Pressure Constant Flow)

For further information please refer to our IP 1971 GB brochure

#### Features and advantages

- For conveying fine-grained sludges or slurries
- Switch-over without shorting
  - No backflow at high pressures





**Pump technology** 



- Easy installation of damping tanks
- PCF system for an almost pulsation-free conveyance
- Outputs up to 385 m<sup>3</sup>/h
- Delivery pressures up to 150 bar

### Performance chart

#### **Pump technology**

### KOV pumps

### **Oil-hydraulic** piston pump with ball valves

The KOV series is characterized by its straightforward design and high reliability. The suction and delivery cylinders are connected by indirectly operated balls.

No elements are actively operated, which makes it an inexpensive pump with maximum availability. There are no issues or complications when pumping paste-like material such as mortar or bentonite, even when they contain foreign bodies up to 10 mm in size. Pumping pressures up to 80 bar and an output of 70 m<sup>3</sup>/h can be achieved.

Depending on the specific individual case, the balls and seat valves can be supplied in different materials and coatings. A maintenance aperture allows an easy and rapid replacement of the ball valves.

For further information please refer to our IP 1027 GB brochure



Outputs up to 70 m<sup>3</sup>/h

Delivery pressures up to 80 bar

#### Features and advantages

- For conveying fine-grained pastes
- Simple design
- Minimal of moving parts
- Very easy to maintain

#### Performance chart 70 60 50 30 20 10 20 30 40 50 60 Q (m3/h)

### Power pack units

### The heart of every piston pump

These power packs have proved their effectiveness more than 10,000 times with concrete pumps and now they power up industrial pumps that convey the material.

They drive the following:

- High density solids pumps of type KOS, HSP, KOV
- Screw conveyors of type THS, SHS
- Silo sliding-frame of type PDL, PDF, PDS-L, PDS-F
- Accessories such as gate valve or silo-lid, etc.
- Performance classes from 5,5 kW up to 1600 kW and more are available

### Efficiency of the hydraulic system design

Depending on the quantity of oil needed, an open or closed oil-circuit can be used. The closed oil-circuit is used when reaching large delivery capacities, which means considerable cost-savings.

The oil-circuits are designed for hydraulic pressures of up to 300 bar. This equals delivery capacities of up to 150 bar, for a short time up to 160 bar.

### Features and advantages

• The power of the hydraulic gives the delivery cylinder the necessary pressure to pump the material into the delivery line.

#### **Pump technology**





### Equipment (partly as option)

- Electric motor for all common voltages and frequencies (up to 10 kV, 50 or 60 Hz)
- Diesel engine
- Oil/air cooler
- Oil/water cooler
- Oil pan / separation bar for hydraulic connections
- Sound insulation
- Inline design of hydraulic pumps
- Monitoring sensors (pressure, temperature, filling level)
- Oil filter
- Terminal box
- Manometer

### Silo technology



## Silos, sliding frames and discharge augers

### Combination pump and silo

Putzmeister silos have been designed especially for highly dewatered and viscous sludges. Since the pump and silo come from the same manufacturer, the customer enjoys important benefits:

- The shared silo discharge and pump feeding auger reduces costs and increases availability.
- The perfect tuning between pump and silo leads to an overall optimized concept.
- No interface clarification necessary, the customer does not have to deal with sub-suppliers.
- Individual installation planning, tailored to the space available and the customer-specific requirements



Finite element analysis for the sliding frame

Intermediate silo with double rectangular sliding frames for charging five Putzmeister solids pumps

The Putzmeister sliding frame system has been designed especially to meet the requirements of harsh three-shift operation. Thanks to modern Finite Element Analysis and proven Putzmeister hydraulic components the sliding frame's design, as well as its

service life is optimized.

One major feature is the space-saving design emplacement of the sliding frame's piston rod which is located on the silo floor.

### Sliding frame systems

### Ladder systems / discharge systems for round silo

Depending on your application, the sliding frame can take the form of a ladder system (PDL) or a cylindrical silo discharge system (PDF). The ladder system with multiple parallel sliding frames is particularly suitable for wide or long receiving bunkers. This ensures an efficient transmission of force and in creases the availability of the system thanks to the redundancy.

The product range includes silos and bunkers from 10 m<sup>3</sup> to 1,000 m<sup>3</sup> for loading trucks and for feeding sludges to solids pumps and their onward conveyance.

Material is discharged from the silos by means of specially adapted screw conveyors, with a lateral or central discharge. If several end users have to be supplied, multiple discharge augers can be used.





PDL rectangular discharge sliding frame

### Accessories

Accessories

LIB Low Inline Booster HCB High Cross Booster LCB Low Cross Booster

LCB

### Screw conveyors and foreign body separator



I CB

IIB

LCB



Twin-screw auger feeding device with mixing paddles in the supply chute

#### Foreign body separators enable a continuous flow of material

Putzmeister's FKA 200 is successfully used with the conveyance of sludges containing foreign bodies. This systems protects downstream machines from disturbing materials. Thus, when incinerating sewage sludge in coal-fired power plants, problems

can be avoided in the downstream operating coal fired boiler. In the direction of the flow, the foreign bodies will be caught by a grid. The foreign body separator is equipped with a quick-release fastener which can be opened through a single-lever operation.





Accessories

### Advantage of the hydraulic system

In every speed range, the screw conveyor's drive can exert its maximum torque on the material to be conveyed



Twin-screw conveyor SHS 3262 SH

The quick-release fastener system ensures additional safety during the cleaning operation of the foreign body separator

Left: Retained foreign bodies Right: Foreign body separator in a power plant

### Delivery lines

## Delivery lines in tunnelling and mining

Delivery lines for underground construction sites must be easy to lay, safe and be capable of high-pressures.

The Putzmeister Zentrifix<sup>®</sup> ideally meets these requirements. The rigid and absolutely leak-proof connections act just like hydraulic connections since the seal is tightly pressed into its seat during the assembly. The large wall thickness with the ZX lines additionally offer a high wear reserve. ZX delivery lines are used for backfilling, mine dewatering and for transporting concrete over long distances.

Further underground tasks are shotcreting, as well as injection works. Here, SK quickaction coupling system, as well as the Ultraflex<sup>®</sup> PX system are used.

### Delivery lines in industry

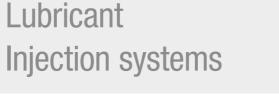
Delivery lines in industry must especially be safe over a long period of operation. The pressure resistance with pulsating load is one particular criteria when designing the delivery line. The Zentrifix<sup>®</sup> system was modified for this operational purpose. The so-called ZX-IP lines have proved themselves worthy for abrasive and non-abrasive materials. ZX-IP lines are used in sewage treatment works, in coal-fired power plants, waters desludging, in mining and other numerous special applications.

Depending on the application, the design, material and the surface treatment can be modified in order to be ideally adapted to the pump and material to be conveyed. Ball, gate or diversion valves

Delivery line components must be designed regarding the dynamic loads and characteristics of the media. Ball valves for example are therefore equipped with stronger shaft shanks and flush connections.

Gate and diversion valves are essential when multiple delivery lines have to be installed. Thus, the material located in the pipeline after the pump can be diverted through a gate valve to other routes such as a thermal dryer or intermediate storage.

Gate valves are hydraulically operated. For a faster switch, it is suggested to use a power pack of at least 7,5 kW. The valve housing is sealed with hardened sealing rings, that are pressed against the moving blade of the valve





**Above:** Boundary layer injection **Below:** Injection site of the lubricant



The injection of water or lubricants significantly reduces the pressure loss in the delivery line Example: Sewage sludge with 37% and up to 47% dry solids content



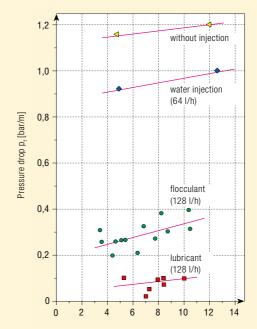
Tunnel concreting with flexible SK pipelines as expansion pipes



Safe laying of horizontal delivery lines with Zentrifix^ $\ensuremath{\mathbb{B}}$ 



Gate valves for there different delivery lines



Accessories



# Continuous flow of material thanks to injection systems

Sometimes, for hard-flowing materials, unfavourable material consistency, high installations, long conveying distances, there is the need for delivery pressures that are higher than what high density solids pumps can deliver. High delivery pressures can be reduced through injection and thus an economic conveyance of specific materials can be guaranteed.

A lubricating film, reducing the delivery pressure, is created when injecting water, oil, mud or lubricant in the delivery line.

A small amount of liquid or lubricant is equally injected via a nozzle ring on the inner-surface of the delivery line. A boundary layer injection unit with dosing pump is needed for a continuous and automatic injection of the lubricant. The lubricant dosing pump sucks the mixture from a tank and, independently from the pump's delivery pressure, injects it in the delivery line. The amount of lubricant is reduced or increased according to the changing delivery pressure of the pump which is in turn optimized.

With special lubricants, it is possible to reduce the pressure in the delivery line by up to 2 % of the initial value. Lubricant amounts between 0,1 and 1 % of the pump's delivery volume injected.





Service

### Systems engineering from a single source

Putzmeister supplies complete systems for the transportation and storage of sludges and solids. The scope of services includes the planning and engineering of conveying tasks, consultation services regarding the transportation's process engineering, the supply of pumps, silos, bunkers as well as pipes and fittings, installation and commissioning at customer site and also complete services after handover of the system.

### System planning, development and control

Modern automation and visualization sys-

tems are used for controlling the plant unit.

These systems control and monitor the plant

from the reception of the sludge in the pump

up to the metering of the sludge into the incineration furnace or the final place of use.

The Finite Element Method is used in our

design calculations and state-of-the-art CAD

systems for realizing and implementing the designs. This ensures an effective and high**User-friendly** documentation

Thanks to professional and comprehensive documentation, system operators can count on a simple operation of the plant and easy trouble-shooting.

#### **Reliable service**

A major factor of Putzmeister's services is an efficient and powerful sales management. In addition to a telephone hotline, we supply parts on short notice and also carry out maintenance works as part of a contract

**Knowledge Transfer** 

quality solution.

We offer plant-related in-house trainings as well as on-site seminars.





Increased safety and efficiency through modern design processes



Technical training at customer premises



Rapid response assistance from Putzmeister's after-sales service

Supply of turnkey systems

Transparency and adherence to deadlines in project management

Service

### Plant delivery from a general contractor

- Highest level functional reliability
- Less time spent with order processing and interface co-ordination
- Perfect harmony between all functional units
- Less spare parts and storage requirements due to the use of versatile common parts in the system components
- Simplified servicing and maintenance thanks to standardized control and maintenance elements
- Clear assignment of responsibilities means rapid solutions to problems in the event of a malfunction

### The plants supplied meet EU directives, also specific standards and certifications

- **EC** machinery directive
- EC Atex directive
- **EC** pressure equipment directive
- EG Low voltage directive
- DIN / EN / ISO
- UL / CSA / ANSI / ASME / API
- NORSOK / GOST / RTN
- Local regulations
- ISO 9001
- SCC

31

### Innovations – made in Germany



Putzmeister headquarter in Aichtal



#### Putzmeister Concrete Pumps GmbH Max-Eyth-Straße 10 · 72631 Aichtal / Germany P.O. Box 2152 · 72629 Aichtal / Germany Tel. +49 (7127) 599-0 · Fax +49 (7127) 599-988

Tel. +49 (7127) 599-0 · Fax +49 (7127) 599pit@putzmeister.com · www.putzmeister.com

