


.16 H LS

Truck-mounted concrete pump BSF 51-5.16 H

Output up to 160 m³/h Delivery pressure up to130 bar*





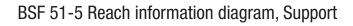
Note: Serial version. Dimensions and weights depend on truck, pump model and equipment. Dimensions in mm, MB Arocs 4144 as example. For illustration only.

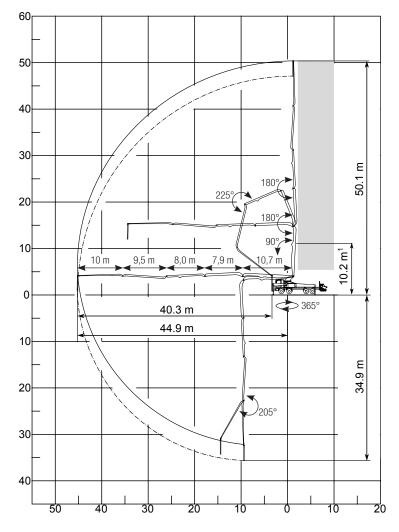
Technical data

Boom M51			
Sections			5
Reach height		m	50.1
Horizontal	gross	m	44.9
reach	net	m	40.3
Reach depth max.		m	34.9
Unfolding height		m	10.2
End hose length		m	3
Folding system			RZ
Delivery line			DN 125

Pump		BSF	.16 H	.16 H LS
Rod side	Output	m³/h	160	-
	Delivery pressure	bar	85	-
	Strokes	1/min.	31	-
Piston side	Output	m³/h	108	160
	Delivery pressure	bar	130	85
	Strokes	1/min.	21	26
	Delivery cylinder	Ø mm	230	250
	Stroke	mm	2100	2100

*) Delivery line boom max. 85 bar. All data maximum theoretical.





Delivery scope Standard Line

Support

Full support system	
Support plates (4x), in 2 magazines	

Control systems

Agitator, controllable via remote control or local
EOC 2.0 (Ergonic Output Control)
Ergonic 3 control system
Ergonic Graphic Display 9.7" incl. Ergonic diagnosis interface
Radio remote control with display
Hopper

Agitator rotation automatic, dep. on pump direction
Agitator safety switch off (RFID)
Central hopper lubrication, electric
Delivery cylinder, chrome-plated
Hinged elbow with cleaning port
Rubber collar on concrete hopper
Spectacle wear plate DURO 22

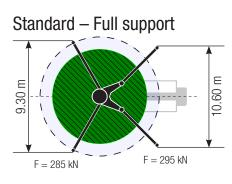
Steps left and right, zinc-plated S-valve transfer switchover fast/slow Wash-out port lid with locked slide pin

Cleaning

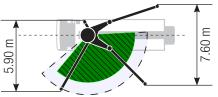
Cleaning hose 8 m + 2 m incl. bracket and nozzle Compressed air connection, rear side Connection for water tank filling, both-sided Container for sponge balls Operating position at hopper to drain water pipe Water outlet on hopper, for small quantities (1/2") Water pump, 160 l/min 25 bar Water tank 700 l

Delivery line

Deck delivery line in boom delivery line quality
Delivery line PROLINE 1000 (1-layer)
End hose 3 m DN125



OSS* – One-side support



Dimensions can differ depending on configuration. Support width based on center of support leg. Diameter of swivel plate 350 mm. OSS not included in series range. The specified values are reference forces.

* non EEA, no CE marking

Safety

Connections for hydraulic emergency supply (boom)
Guardrail right side
Mushroom button for horn, yellow
Towing eye

Lighting

Control points lighting, LED
Hopper lighting, LED
Light for illumination pump and water box, LED
Lighting of control box, LED

Miscellaneous

Delivery note box plastic	
Hydraulic hose for replacement in hose pack	
Operating instruction and spare parts manual (1x paper, 1x CD-ROM)	
Paintwork Putzmeister Standard	
Tool kit	

Putzmeister Concrete Pumps GmbH | P.O. Box 2152 | 72629 Aichtal | Tel. +49 7127 599-0 | Fax +49 7127 599-520 | pmw@putzmeister.com Right to make amendments reserved | © by Putzmeister | All rights reserved | Printed in Germany | 2402